

Site Overview 7 GENE AVE PASADENA MD 21122



Location

Site Address 7 GENE AVE PASADENA MD Parcel No.

21122

\$0

Legal Information

LT 1 OR 1.3 ACRES 7 GENE AVE ELGENE ACRES

Owner

Owner Address 208 SANFORD AVE BALTIMORE Owner Name BARTOSZ, NORBERT

03-000-01214600

MD 21228 Owner Vesting Code

Site Information

VACANT LAND Land Use Description RESIDENTIAL LOT Land Use Category

Zoning (Assessor) R1 Acres (Assessor) 1.3 Acres (Calculated) 1.28 Lot SF (Assessor) 56.628 Lot SF (Calculated) 55.783

Last Market Sale

Sale Price \$0 Sale Date Seller Name Deed Type Loan Amount

Value and Tax

Total Assd. Value \$204.667 Land Value \$0 Improvement Value \$0 Improvement % Property Tax \$2,086 Tax Year 2017

Property Characteristics

Building Area 0 SF No. of Units No. of Stories Year Built

Foreclosure Details

Stage **Document Type**

Hazards

Flood Zone ΑE Wetland E1UBL

School Details

School District(s) **Anne Arundel County Public**

Schools



Property Detail Report 7 GENE AVE PASADENA MD 21122

Owner Information

Owner Name 1 BARTOSZ, NORBERT Owner Name 2 BARTOSZ B, L

Mailing Address 208 SANFORD AVE BALTIMORE Owner Type
MD 21228 Vesting Code --

Vesting Code Desc --

Location Information

Legal Description

LT 1 OR 1.3 ACRES 7 GENE AVE ELGENE ACRES

County ANNE ARUNDEL Parcel No. (APN) 03-000-01214600

FIPS Code 24003 Alternative APN -Census Trct/Blk 731204/4 Legal Book/Page -Twnshp-Rnge-Sect -- Map Reference --

Legal Land Lot 1 School District Anne Arundel County Public

Schools

Legal Block -- Subdivision --

Last Market Sale Information

Recording Date **New Construction** Sale Date 1st Mtg Amount Sale Price 1st Mtg Type Price Per SF 1st Mtg Doc. No. Price Per Acre Sale Doc. No. Deed Type Transfer Doc. No. Sale Type Seller Name Title Company Lender

Last Transfer of Ownership

Recording Date -- Book Number -- Doc. Number -- Page Number -- Doc. Type --

Prior Sale Information

Recording Date -- Sale Type -- Sale Date -- Transfer Doc. No. -- Sale Price -- New Construction -- Sale Doc. No. -- Title Company -- Seller Name -- Lender --

Property Characteristics

Building Area Total Rooms No. of Units Bedrooms No. of Stories Ω Bathrooms Year Built Basement YES Condition Basement Area Construction Heat Type Roof Type Air Cond. Type Roof Material Fireplace Parking Spaces

Site Information

R1 Assessor Acreage 1.3 Zoning County Use Code Calculated Acreage 1.28 R **VACANT RESIDENTIAL** County Use Code Desc. Assessed Lot SF 56,628 Land Use Code 8001 Calculated Lot SF 55,783 **RESIDENTIAL-VACANT LAND** Assessor Lot W/D Land Use Desc. / Land Use Category VACANT LAND 2 Topography

Tax and Value Information

Tax Year 2017 Improvement Value Property Tax \$2,086 Improvement % Tax Rate Code 000 Market Value Year 2017 Tax Exemption Total Market Value \$208,000 Assessed Year 2017 Land Market Value 208000 Assessed Value \$204,667 Market Imprv. Value Land Value **AVM Value**

Hazard Information

Flood Zone AE Flood Panel --

Flood Panel Date -- Wetland Type **Estuarine and Marine Deepwater**Wetland Classification **E1UBL**



Transaction History Report7 GENE AVE PASADENA MD 21122



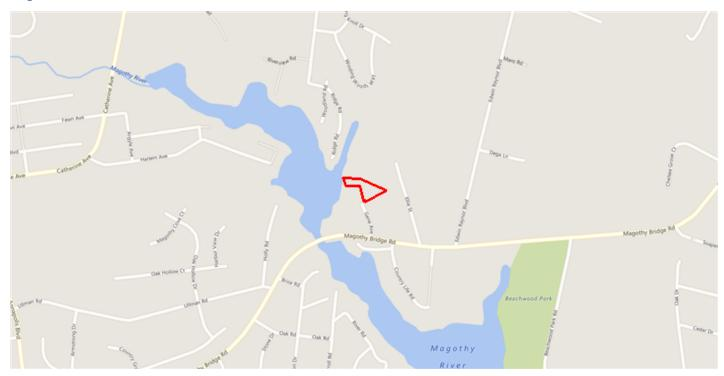
Bird's Eye is not available in this area.

Bird's Eye is not available in this area.

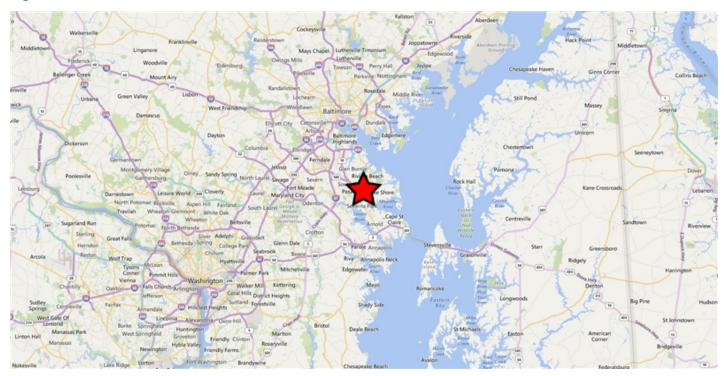


Neighborhood & Regional Map 7 GENE AVE PASADENA MD 21122

Neighborhood

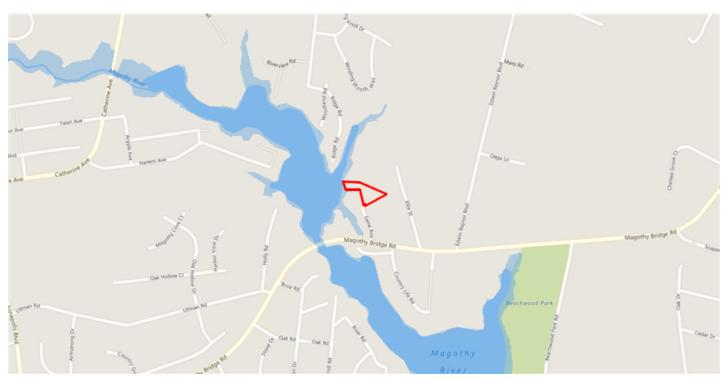


Regional





Flood Map Report 7 GENE AVE PASADENA MD 21122



Legend

Flood Zone

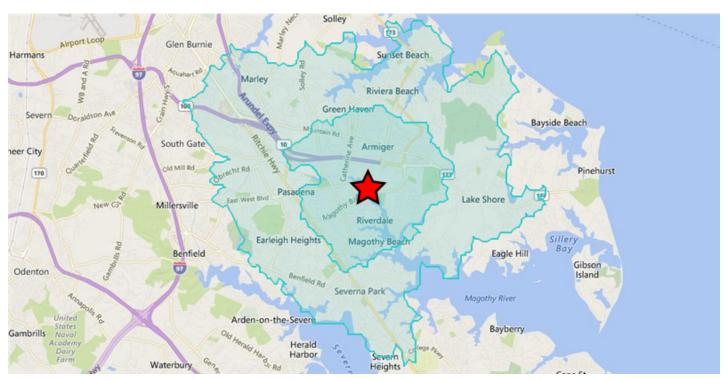
Floodway

1% Annual Chance Flood Hazard (100-Year)

0.2% Annual Chance Flood Hazard (500-Year)



Demographics 7 GENE AVE PASADENA MD 21122



Area and Density

	5 Minutes	10 Minutes
Area (Square Miles)	8.89	38.42
Density(Population Per Square Mile)	3,078	2,731
General Population Characteristics		
	5 Minutes	10 Minutes
Male	13,537	51,826
Female	13,823	53,106
Density	3,078	2,731
Urban	27,360	104,932
Rural		

Population By Year

	5 Minutes	10 Minutes
Population (1990)	18,202	84,011
Population (2000)	23,414	93,554
Population (2010)	25,785	98,792
Population (Current)	27,360	104,932
Population (5 Yr. Forecast)	28,484	109,201
Percent Growth (Current Yr./Previous		
Yr.)	5.92%	6.11%
Percent Forecast (5 Yr.		
Forecast/Current Yr.)	4.1%	4.07%
Population By Age		
	5 Minutes	10 Minutes
Median Age	39	41
Aged 0 to 5	1,910	7,282
Aged 6 to 11	2,196	8,287
Aged 12 to 17	2,405	8,827
Aged 18 to 24	2,280	8,430
Aged 25 to 34	3,497	12,566
Aged 35 to 44	3,832	13,791
Aged 45 to 54	4,403	16,399
Aged 55 to 64	3,665	14,436
Aged 65 to 74	2,141	9,398
Aged 75 to 84	769	3,916
Aged 85+	262	1,600
Total Population	27,360	104,932
Population By Race		
	5 Minutes	10 Minutes
White Alone	23,304	85,762
Black Alone	2,038	10,144
Asian Alone	672	3,336
Native American and Alaska Native	108	393
Alone	100	393
Other Race Alone	448	2,162
Two or More Races	790	3,135
Population By Ethnicity		
	5 Minutes	10 Minutes
Hispanic	1,155	5,224
White Non-Hispanic	22,670	83,174

Vacant Units

General Income Characteristics

Median Household Income		5 Minutes	10 Minutes
Total Household Income	Median Household Income		
Average Household Income Per Capita Income \$45,820 \$46,694 Avg Family Income \$143,061 \$145,619 Family Income, Per Capita \$43,500 \$44,426 Family Income \$5 Minutes Families by Income 5 Minutes Family High Income Avg \$352,525 \$316,548 Under \$15,000 \$15,000 \$15,000 \$24,999 93 508 \$25,000 - \$24,999 93 509 \$25,000 - \$34,999 177 802 \$35,000 - \$49,999 177 802 \$35,000 - \$74,999 868 3,147 \$50,000 - \$74,999 868 3,147 \$50,000 - \$74,999 1,046 3,546 \$\$100K - \$125K 1,119 3,628 \$\$125K - \$150K 901 3,256 \$\$150K - \$200K 0ver \$200K 1,263 4,655 0ver \$200K 1,439 6,176 General Household Characteristics Families Family Income ### Authority			
Per Capita Income \$45,820 \$46,694 Avg Family Income \$143,061 \$145,619 Family Income, Per Capita \$43,500 \$44,426 Family Income, Per Capita 5 Minutes 10 Minutes Family High Income Avg \$352,525 \$316,548 Under \$15,000 120 630 \$15,000 - \$24,999 93 505 \$25,000 - \$34,999 177 802 \$35,000 - \$49,999 341 1,474 \$50,000 - \$74,999 868 3,144 \$75,000 - \$99,999 1,046 3,546 \$100K - \$125K 1,119 3,628 \$125K - \$150K 901 3,256 \$150K - \$200K 1,263 4,659 Over \$200K 1,439 6,176 General Household Characteristics 5 Minutes 10 Minutes Households (Current) 9,516 37,382 Formilies 7,367 27,823 Average Size of Household 2.86 2.78 Median Value Owner Occupied			
Avg Family Income \$143,061 \$44,426 Family Income, Per Capita \$43,500 \$444,426 Family Income Solimites Solimit			
Family Income, Per Capita \$43,500 \$444,426 Family Income 5 Minutes Family High Income Avg \$352,525 \$316,548 \$10,000 \$24,999 93 500 \$25,000 - \$24,999 9177 802 \$35,000 - \$49,999 341 1,474 \$50,000 - \$74,999 868 3,147 \$75,000 - \$99,999 1,046 3,546 \$100K - \$125K 1,119 3,622K \$125K - \$150K 901 3,256 \$155K 901 3,256 \$155K 901 3,256 \$155K 901 3,256 \$160K \$1,439 6,176 General Household Characteristics Families 7,367 27,823 Average Size of Household 75 57,823 Average Size of Household 75 57,823 Average Size of Household 8318,084 \$337,682 Median Age of Household 93 3 337,682 Median Rent \$1,001 \$3,256 Median Rent \$1,001 \$3,256 Median Rent \$1,001 \$3,256 Median Rent \$1,001 \$3,256 Median Pehicles Per Household 3 3 337,682 Housing Units 9,919 39,307 Owner Occupied Units 8,442 30,784	·		
Solinutes Soli	Family Income, Per Capita		\$44,426
Family High Income Avg \$352,525 \$316,548 Under \$15,000 120 630 \$15,000 - \$24,999 93 508 \$25,000 - \$34,999 177 802 \$35,000 - \$49,999 341 1,474 \$50,000 - \$74,999 868 3,147 \$75,000 - \$99,999 1,046 3,546 \$100K - \$125K 1,119 3,628 \$125K 5,150K 901 3,256 \$150K - \$200K 1,263 4,659 Over \$200K 1,263 4,659 Over \$200K 1,263 4,659 Over \$200K 1,439 6,176 General Household Characteristics Families 7,367 27,823 Average Size of Household 2,86 2,78 Median Age of Household 75 52 Median Value Owner Occupied \$318,084 \$337,638 Median Rent \$1,001 \$1,176 Median Vehicles Per Household 3 39,307 Owner Occupied Units 9,919 39,307	Families by Income		
Under \$15,000 120 636 \$15,000 - \$24,999 93 508 \$25,000 - \$34,999 177 802 \$35,000 - \$49,999 341 1,474 \$50,000 - \$74,999 868 3,147 \$75,000 - \$99,999 1,046 3,546 \$10K - \$125K 1,119 3,628 \$125K - \$150K 901 3,256 \$150K - \$200K 1,263 4,659 Over \$200K 1,439 6,176 General Household Characteristics 5 Minutes 10 Minutes Households (Current) 9,516 37,382 Families 7,367 27,823 Average Size of Household 2,86 2,78 Median Age of Householder 51 52 Median Value Owner Occupied \$318,084 \$337,635 Median Rent \$1,001 \$1,176 Median Vehicles Per Household 3 3 Housing Units 9,919 39,307 Owner Occupied Units 8,442 30,784		5 Minutes	10 Minutes
\$15,000 - \$24,999 93 505 \$25,000 - \$34,999 177 802 \$35,000 - \$49,999 341 1,474 \$50,000 - \$74,999 868 3,147 \$75,000 - \$99,999 1,046 3,546 \$100K - \$125K 1,119 3,628 \$125K 901 3,256 \$150K 901 3,256 \$150K 901 3,256 \$150K \$200K 1,263 4,659 Over \$200K 1,439 6,176 General Household Characteristics	Family High Income Avg	\$352,525	\$316,548
\$25,000 - \$34,999	Under \$15,000	120	630
\$35,000 - \$49,999	\$15,000 - \$24,999	93	505
\$50,000 - \$74,999	\$25,000 - \$34,999	177	802
\$75,000 - \$99,999	\$35,000 - \$49,999	341	1,474
\$100K - \$125K	\$50,000 - \$74,999	868	3,147
\$125K - \$150K	\$75,000 - \$99,999	1,046	3,546
\$150K - \$200K	\$100K - \$125K	1,119	3,628
General Household Characteristics 5 Minutes 10 Minutes Households (Current) 9,516 37,382 Families 7,367 27,823 Average Size of Household 2.86 2.78 Median Age of Householder 51 52 Median Value Owner Occupied \$318,084 \$337,635 Median Rent \$1,001 \$1,176 Median Vehicles Per Household 3 3 Housing Units 9,919 39,307 Owner Occupied Units 8,442 30,784	\$125K - \$150K	901	3,256
General Household Characteristics 5 Minutes Households (Current) Families 7,367 27,823 Average Size of Household Median Age of Householder Median Value Owner Occupied Median Rent Median Rent Median Vehicles Per Household Tousing Units Shape Size of Household Tousing Units Tousing	\$150K - \$200K	1,263	4,659
5 Minutes Households (Current) 9,516 37,382 Families 7,367 27,823 Average Size of Household 2.86 2.78 Median Age of Householder 51 52 Median Value Owner Occupied \$318,084 \$337,635 Median Rent \$1,001 \$1,176 Median Vehicles Per Household 3 3 Housing Units 9,919 39,307 Owner Occupied Units 8,442 30,784	Over \$200K	1,439	6,176
Households (Current) 9,516 37,382 Families 7,367 27,823 Average Size of Household 2.86 2.78 Median Age of Householder 51 52 Median Value Owner Occupied \$318,084 \$337,635 Median Rent \$1,001 \$1,176 Median Vehicles Per Household 3 3 Housing Units 9,919 39,307 Owner Occupied Units 8,442 30,784	General Household Characteristics		
Families 7,367 27,823 Average Size of Household 2.86 2.78 Median Age of Householder 51 52 Median Value Owner Occupied \$318,084 \$337,635 Median Rent \$1,001 \$1,176 Median Vehicles Per Household 3 3 Housing Units 9,919 39,307 Owner Occupied Units 8,442 30,784		5 Minutes	10 Minutes
Average Size of Household Median Age of Householder Median Value Owner Occupied Median Rent Median Vehicles Per Household Housing Units Owner Occupied Units 2.86 2.78 337,635 438,084 \$337,635 \$1,001 \$1,176 \$3,0784	Households (Current)	9,516	37,382
Median Age of Householder 51 52 Median Value Owner Occupied \$318,084 \$337,635 Median Rent \$1,001 \$1,176 Median Vehicles Per Household 3 3 Housing Units 9,919 39,307 Owner Occupied Units 8,442 30,784	Families	7,367	27,823
Median Value Owner Occupied \$318,084 \$337,635 Median Rent \$1,001 \$1,176 Median Vehicles Per Household 3 3 Housing Units 9,919 39,307 Owner Occupied Units 8,442 30,784	Average Size of Household	2.86	2.78
Median Rent \$1,001 \$1,176 Median Vehicles Per Household 3 3 Housing Units 9,919 39,307 Owner Occupied Units 8,442 30,784	Median Age of Householder	51	52
Median Vehicles Per Household 3 3 Housing Units 9,919 39,307 Owner Occupied Units 8,442 30,784	Median Value Owner Occupied	\$318,084	\$337,635
Housing Units 9,919 39,307 Owner Occupied Units 8,442 30,784	Median Rent	\$1,001	\$1,176
Owner Occupied Units 8,442 30,784	Median Vehicles Per Household	3	3
	Housing Units	9,919	39,307
Renter Occupied Units 1,074 6,598	Owner Occupied Units	8,442	30,784
	Renter Occupied Units	1,074	6,598

403

1,925

Households by Income		
	5 Minutes	10 Minutes
Under \$15,000	314	1,513
\$15,000 - \$24,999	262	1,419
\$25,000 - \$34,999	343	1,762
\$35,000 - \$49,999	565	2,569
\$50,000 - \$74,999	1,202	4,670
\$75,000 - \$99,999	1,353	5,008
\$100K - \$125K	1,368	4,566
\$125K - \$150K	1,069	3,874
\$150K - \$200K	1,454	5,320
Over \$200K	1,586	6,681
Total Households	9,516	37,382
Households by Rent Value		
	5 Minutes	10 Minutes
Under \$250	107	353
\$250-\$499	12	513
\$500-\$749	67	709
\$750-\$999	282	1,145
\$1,000-\$1,249	140	1,209
\$1,250-\$1,499	198	1,063
\$1,500-\$1,999	165	819

8

1,074

Households by Year Built

Total Renter Occupied Units

Over \$2,000

	5 Minutes	10 Minutes
Median Year Built	1981	1977
Built 2010 or Later	1,041	4,263
Built 2000 to 2009	782	2,659
Built 1980 to 1989	3,399	8,219
Built 1970 to 1979	1,223	5,668
Built 1960 to 1969	1,013	5,258
Built 1950 to 1959	713	5,079
Built 1940 to 1949	328	2,073
Built 1939 or Earlier	1,136	4,649
Total Households (2000)	8,096	33,284
Total Households (2010)	9,002	35,322
Total Households (Current)	9,516	37,382
Total Households (5 Yr. Forecast)	9,908	38,916
Percent Growth (Current Yr./Previous	5.55%	5,74%
Yr.)	5.55%	5.74%
Percent Forecast (5 Yr.	4.120/	4 4 1 0 /
Forecast/Current Yr.)	4.12%	4.11%

330

6,598

Households by Inhabitants

	5 Minutes	10 Minutes
Median Size	3.13	3.01
1 Person	1,585	7,333
2 Person	3,036	11,853
3 Person	1,798	6,677
4 Person	1,915	6,939
5 Person	695	2,739
6 Person	278	1,043
7 or More Person	209	798
Total Households	9,516	37,382
Employment By Place Of Business		
	5 Minutes	10 Minutes
Total Employees	4,331	21,557
Total Establishments	482	2,057
Employment Travel Time		
	5 Minutes	10 Minutes
Work at Home	532	1,783
Travel Time under 15min	2,249	8,596
Travel Time 15-29min	5,450	19,505
Travel Time 30-59min	5,338	19,057
Travel Time 60-89min	867	3,793
Travel Time over 90min	391	1,501
Population	27,360	104,932
Education Attainment Over 25		
	5 Minutes	10 Minutes
Less than High School	1,580	6,879
High School	5,812	20,933
Some College	3,757	15,354
Associate's Degree	1,789	6,017
Bachelor's Degree	3,385	14,173
Master's Degree	1,863	6,913
Professional Degree	280	1,137
Doctorate Degree	103	700
Total Population	27,360	104,932

Retail Sales

	5 Minutes	10 Minutes
Motor Vehicles		\$202,259,000
Furniture and Home Furnishings		\$16,127,000
Electrical and Appliances		\$14,402,000
Building Materials and Garden		\$12,847,000
Food and Beverage	\$55,889,000	\$202,256,000
Health and Personal Care		\$50,166,000
Gasoline Stations		\$46,326,000
Clothing and Accessories		\$22,982,000
Sporting Goods		\$7,698,000
General Merchandise		\$112,695,000
Miscellaneous		\$15,554,000
Nonstore Purchases		\$14,465,000
Food Services	\$50,771,000	\$204,747,000
Total Retail Sales	\$106,660,000	\$922,524,000
Consumer Expenditures		
	5 Minutes	10 Minutes
Total Consumer Expenditures	\$736,858,000	\$2,822,490,000
Crime Information Index (Range 0-200, US Ave	erage = 100)	
	5 Minutes	10 Minutes
Murder Index	89	91
Forcible Rape Index	137	130
Forcible Robbery Index	120	115
Aggravated Assault Index	71	87
Burglary Index	64	64
Larceny Index	108	111
Motor Vehicle Theft Index	96	96
EASI Total Crime Index	88	91